

# Mining Industry Infographics Snapshot - September 2017

Mining has been a part of NSW for over 200 years, providing a key source for jobs, independence and wealth. This document presents a series of visualisations of key facts and numbers relating to resources in NSW, including various metrics associated with the Mining Industry such as jobs, financial, titles and mines information.

# Total Production FY 2016-17

Total Mining Production Value

**Export Value** 

Revenue



**Export Value** of Minerals & Metals



\$24.7B

as a percentage of NSW's

total merchandised export

\$22.9B

Coal is NSW's largest export earner



50%

\$18.2B

### **Annual Royalties**

paid to NSW Government in FY 2016-17

**Total** 

\$1.6B



Coal



\$1.5B

Minerals



\$113M

Petroleum



\$1.0M

# **Total Mining Employment**

as at 30 June 2017

**Direct** 

Mining Jobs

**27,600** 

Number of mining-related **Jobs** 



**Indirect**Mining Jobs

110,000

# Securities currently held

(only Current Titles as at end September 2017

Total

\$2.3B



Coal



\$1.82B

Minerals



\$371.8M

Petroleum



\$66.3M

Source: Titles Administration System (TAS) generated as of 30/9/2017

### **Mining Facts**

Total no. coal & metalliferous mines in production

New mining projects in planning process

**57** 

48, \$12.7B in capital, 7,600 new jobs



### COAL



### Coal Facts

#### Data valid for FY 2016-17 (as updated in October each year)



**Total Recoverable** Reserves (tonnes)

over 7B

Source: NSWGS

Percentage Coal provides of the State's electricity 80% needs

Source: DRG AEMO

Coal is the state's largest export earner



Source: Coal Services/ ABSc

Coal provides cheap reliable energy for NSW

Source: Coal Services/ ABSc

#### Coal Employment as at 30 June 2017

Number of coal-related

Jobs



**Direct** Coal Jobs

20,500

**Indirect** Coal Jobs

80,000

# **Coal Mines**

as at end August 2017

No. Operating Coal Mines





**23** 



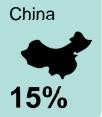
### **Major Coal Markets**

Overall (Asian markets)

97%



44%



South Korea 13%



Others

14%



## **MINERALS**



#### **Metallic Mines**

NSW Metallic Mines typically produce:

gold, copper, lead, zinc and silver

No. of Metallic Mines currently operating

21



No. of Metallic Mines not currently producing

23



#### Mineral Employment as at 30 June 2017

Number of mineral-related **Jobs** 



**Direct** Mineral Jobs

7,100

Indirect Mineral Jobs

28,000

#### Other Mines

No. of Mines **Mineral Sands** 



No. of Mines **Industrial Mineral** 

40



No. of Mines Clay and Shale



No. of Mines **Construction Sands** 

233



#### **Annual Production of Metallic Minerals FY 2016-17 (in tonnes)**

#### Annual production (weight in tonnes)

Copper 188,100

Zinc 165,700

Lead 78,600

Silver 93

Gold

Source: Royalties & Advisory Services

36

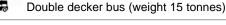
#### Approximate equivalent

(comparative weight)



#### Legend for comparative weight

Sydney Harbour Bridge (weight 52,800 tonnes)





### **PETROLEUM**



#### **Annual Petroleum Production**

- Data valid for FY 2016-17

Coal Seam Gas annual production (in petajoules)

4.4



140



3,415

Source: Royalties & Advisory Services

# MINING TITLES AND SMALL SCALE TITLES

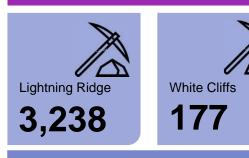


Source: Titles Administration System (TAS)

**Total Distinct Mining Title Holders** 

**Strategic Metals** - prinicipally includes platinum, palladium, lithium, graphite, cobalt, scandium and rare earth oxides (REOs)

### No. of Small Scale Titles (Sep17)



Total Distinct Mineral Claim Holders 2,467

Source: Opal Claims System (OCS)

**Total Mineral Claims** 

Gas consumed by NSW (in petajoules)

Percentage of new exploration licence applications this year which included Strategic Metals 40%

### No. of Mining Title Applications received in 2017 Calendar Year - as of end September 2017

585

	Coal Assessment Lease	Coal Exploration Licence	Coal Mining Lease	Mineral Assessment Lease	Mineral Exploration Licence	Mineral Mining Lease	Petroleum Exploration Licence
New	0	4	2	0	131	7	0
Renewal	0	21	3	0	135	12	0

Source: Titles Administration System (TAS)